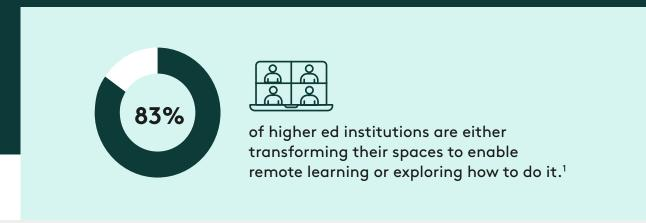
## logitech®

## 5 Essentials for Every Huddle Room

Any small space on campus can become a "huddle room," a place for collaborators to put their heads together.

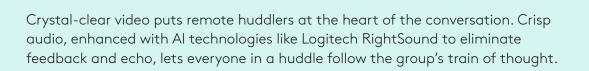


### Start with these five essentials.



# 🚇 Audio & Video





#### LOGITECH RALLY BAR HUDDLE VIDEO CONFERENCING SYSTEM



- Brilliant optics and built-in video intelligence to frame participants automatically
- Advanced sound pickup and Al video features ensure a clear and natural experience for remote participants
- Included Multi Mount allows Huddle to work on a wall, on a table, or above a display
- Plug-and-play with most leading video conferencing platforms






- Delivers one-touch meeting join, easy content sharing, and a seamless experience across rooms
- Spacious display, sleek profile, and motion sensor for always-on readiness
- Single cable design and multiple mounting options cut down on IT workload
- Works for rooms of all shapes and sizes





- Advanced lens technology for remarkable image quality
- 120° field of view shows participants even if they're close to the camera or at the edge of the room
- RightSense AI technologies automatically help everyone see and hear clearly
- All-in-one design takes up less space and minimizes clutter



Human connections require other connections. Extra power outlets, data ports,


WiFi, and wireless dongles for Bring Your Own Device (BYOD) meetings all boost a huddle room's collaborative potential.

#### LOGITECH TAP TOUCH CONTROLLER

Saxophone Room 10:02 Friday, 11 Aug		
		Staff Meeting
Staff Meeting	10:00 AM - 10:55 AM	Jeff Boggess
Sales team weekly Sinan Dullay	11:00 AM - 11:25 AM	
Design Sync Henry Levals	11:30 AM - 11:55 AM	
Sally/Mike 1:1 July Mahar	1:00 PM - 1:25 PM	
Planning John Skeehan	1:30 PM - 1:55 PM	Join

- Join meetings with one touch to make collaboration effortless
- Syncs with calendars to keep everyone on schedule
- Sleek, unobtrusive profile fits any room
- Simple and secure cabling cuts down on IT workload

## Displays

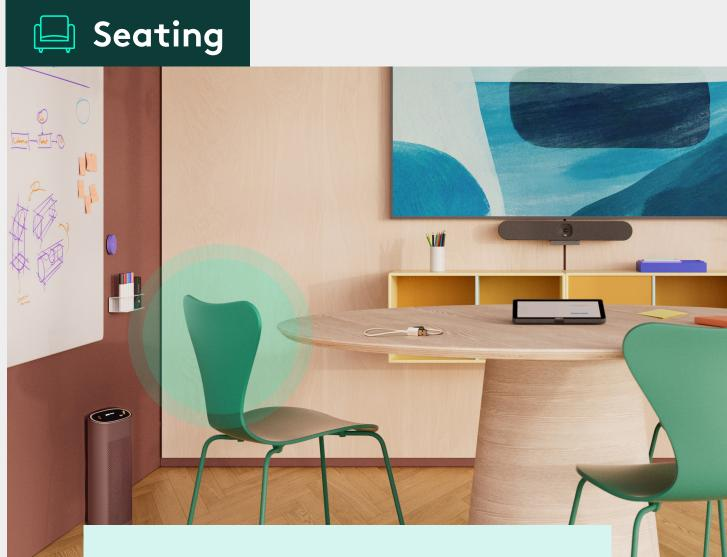


Whether it's a whiteboard, screen, or a smart board to offer the best of both worlds, huddle rooms need a surface for presenting, brainstorming, and problem-solving.

#### LOGITECH SCRIBE WHITEBOARD CAMERA



- Share whiteboard content in video meetings at the touch of a button
- Al-powered transparency effect lets remote huddlers see content even while someone's writing — and Scribe can detect sticky notes, too
- Integrates with leading video conferencing platforms
- Clean, flexible installation



It doesn't have to be a chair, but the perfect huddle room will offer collaborators somewhere to rest their feet between eureka moments.

## Writing Tools



Sticky notes, notepads, pens, and markers are great for sketching ideas and supplementing tech solutions. Just make sure the markers provided are erasable if the huddle room has a whiteboard!

Big ideas start in small spaces. With just a few components, campus huddle rooms can unlock creativity, collaboration, and new frontiers of learning.

To learn more about Logitech's suite of education solutions, go to <u>www.logitech.com/education</u>.

<sup>1</sup> Grajek, Susan. (January 2020). "How Colleges and Universities are Driving to Digital Transformation Today." Educause Review.

### logitech<sup>®</sup> | for education

© 2024 Logitech. Logitech, Logi, and their logos are trademarks or registered trademarks of Logitech Europe S.A. or its affiliates in the U.S. and/ or other countries. All other trademarks are the property of their respective owners. Logitech assumes no responsibility for any errors that may appear in this publication. Product, pricing, and feature information contained herein is subject to change without notice.